# iCON<sup>®</sup> Model 25CE Hydraulic Vibratory Driver/ Extractor with Model 350CE Power Unit

444 kW CAT C6.6 (State IIIA) engine meets all EPA & EU emission regulations. Up to 490 kN line pull for extraction.





Full range of clamps available for sheet piling, H-Beams, pipe & caissons in addition to timber & concrete piles.

Computer controls on power unit reduce fuel consumption, pinpoint repair needs, while providing diagnostics and logs.

Power unit open circuit system for maximum cooling and filtering efficiency. Variable displacement pump for optimum power consumption and smooth operation.

Remote-control pendant for vibrator and clamp with emergency stop. Engine speed control for fuel efficiency.

The Hycos designed CE compliant hydraulic power unit oil cooler is combined with the engine cooler provideing ample capacity without using auxiliary power to drive extra cooler fans.

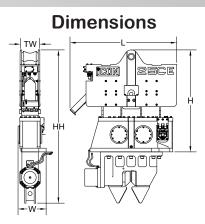
Adaptable for underwater, low headroom or box leads operation.

Environmentally friendly, non-toxic, biodegradable hydraulic oil.

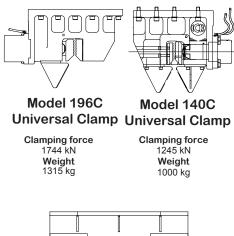
Designed and manufactured in the USA by ICE<sup>®</sup>, world leader in cost-effective foundation equipment since 1974.

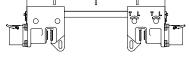
## CON FOUNDATION EQUIPMENT

# iCON<sup>®</sup> Model 25CE Hydraulic Vibratory Driver/ Extractor with Model 350CE Power Unit



### **Clamps & Accessories**





6.5' Caisson Beam with Model 100BH Caisson Clamps

> Clamping force 1975 kN Weight 876 kg

#### **Other Model 25CE Accessories**

10' Clamp extension 90° Turning plate Bias weights Vibrator stand Wireless remote

iCON® Foundation Equipment Lissenveld 69 4941VL Raamsdonksveer +31 162 58 23 24 Hendrik de Vink & Sander Jorissen sales@iceicon.nl

## Model 25CE Vibrator Specifications

Eccentric moment	25	<b>kg</b> −m
Max. centrifugal force	1100	kN
Max. frequency	2000	rpm
Max. amplitude (no clamp)	23	mm
Max. amplitude with clamp	16	mm
Max. static line pull	490	kN
Max. operating pressure	380	bar
Max. oil flow	430	l/min
Dyn. weight (no clamp)	2205	kg
Dyn. weight with clamp	3205	kg
Total weight with clamp	4170	kg
Transport weight	4816	kg
Height without clamp (H)	2075	mm
Length (L)	1940	mm
Width (W)	530	mm
Throat width (TW)	362	mm

\* See "Clamps and Accessories Manual" for in depth description

### Model 350CE Power Unit Specifications

Engine	C	AT C9
Emissions certification	EU	Stage IIIA
Power	261	kW
Operating speed	2050	rpm
Max. motors pressure	380	bar
Motors flow (no load)	370	lpm
Clamp pressure	345	bar
Clamp flow	25	lpm
Weight (empty)	6000	kg
Length	3520	mm
Width	1650	mm
Height	1720	mm
Hydraulic reservoir	1000	liters
Fuel capacity	540	liters

Constant improvement and engineering progress make it necessary that ICE<sup>®</sup>, Inc and iCON Foundation Equipment to reserve the right to make specification changes without notice. Please consult ICE<sup>®</sup> for the latest available information.

©International Construction Equipment, Inc. All rights reserved. January 2013.